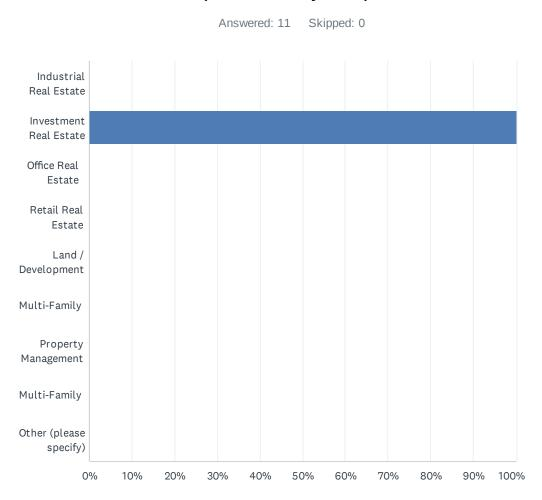


Q1 How long have you been a CARW member?

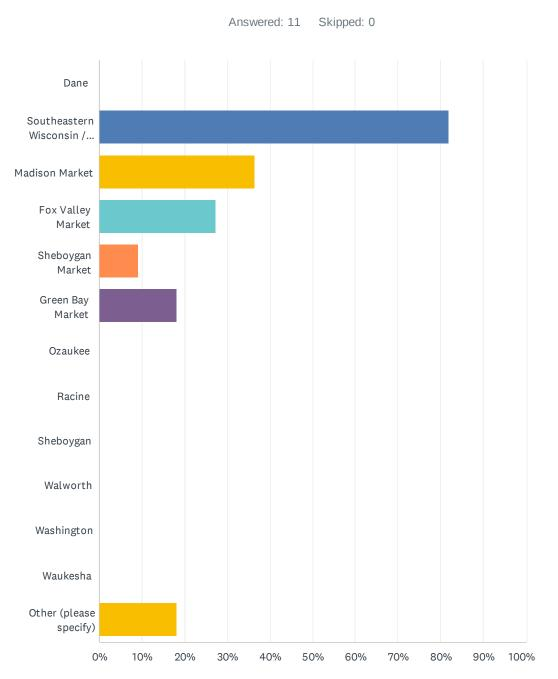
ANSWER CHOICES	RESPONSES	
Less than 6 months	0.00%	0
6 months to 1 year	0.00%	0
1-3 years	0.00%	0
3-5 years	9.09%	1
more than 5 years	90.91%	10
TOTAL		11

Q2 What is the main area of commercial real estate you engage in? (choose only one)



ANSWER CHOICES	RESPONSES	
Industrial Real Estate	0.00%	0
Investment Real Estate	100.00%	11
Office Real Estate	0.00%	0
Retail Real Estate	0.00%	0
Land / Development	0.00%	0
Multi-Family	0.00%	0
Property Management	0.00%	0
Multi-Family	0.00%	0
Other (please specify)	0.00%	0
TOTAL		11

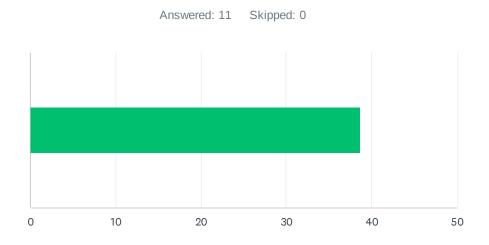
Q3 In which geographic Market(s) do you conduct your real estate activity? (check all that apply)



Q4 2022 Commercial Real Estate Sentiment Survey

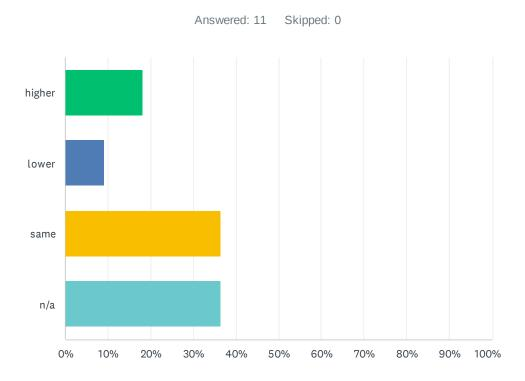
ANSWER CHOICES	RESPONSES
Dane	0.00% 0
Southeastern Wisconsin / Milwaukee / Waukesha (7-County Region)	81.82% 9
Madison Market	36.36% 4
Fox Valley Market	27.27% 3
Sheboygan Market	9.09% 1
Green Bay Market	18.18% 2
Ozaukee	0.00% 0
Racine	0.00% 0
Sheboygan	0.00% 0
Walworth	0.00% 0
Washington	0.00% 0
Waukesha	0.00% 0
Other (please specify)	18.18% 2
Total Respondents: 11	

Q4 On a scale of 1 to 10, how strong is the current commercial real estate market (1=very weak, 10=very strong)



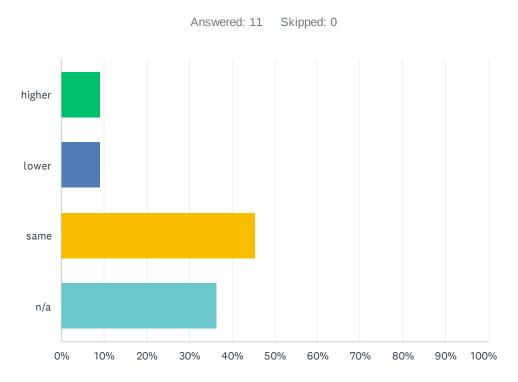
ANSWER CHOICES	AVERAGE NUMBER	TOTAL NUMBER	RESPONSES
	39	426	11
Total Respondents: 11			

Q5 How does current leasing activity compare to the past six months?

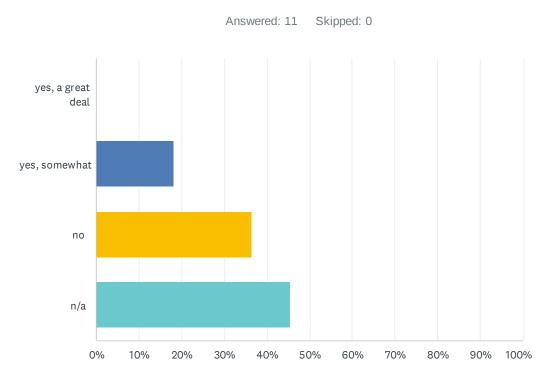


ANSWER CHOICES	RESPONSES
higher	18.18% 2
lower	9.09% 1
same	36.36% 4
n/a	36.36% 4
TOTAL	11

Q6 How do current rents compare to the past six months?



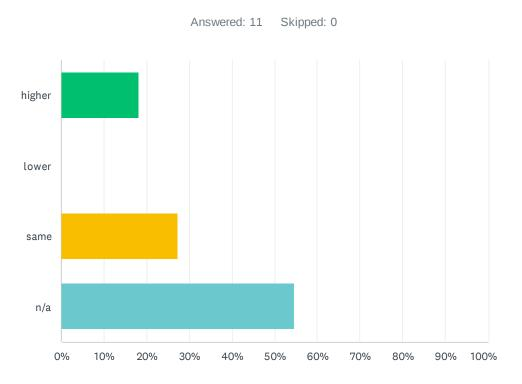
ANSWER CHOICES	RESPONSES
higher	9.09% 1
lower	9.09% 1
same	45.45% 5
n/a	36.36% 4
TOTAL	11



ANSWER CHOICES	RESPONSES	
yes, a great deal	0.00%	0
yes, somewhat	18.18%	2
no	36.36%	4
n/a	45.45%	5
TOTAL		11

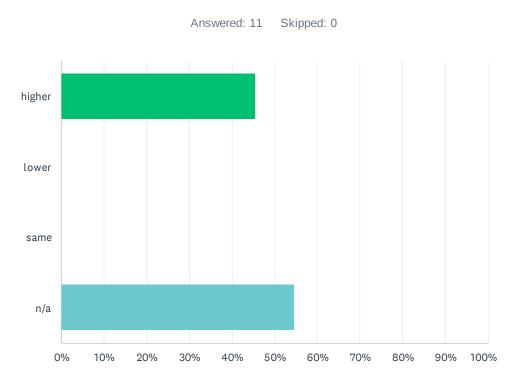
Q7 Are you currently discounting rents?

Q8 How does the current availability of space compare to the past six months?



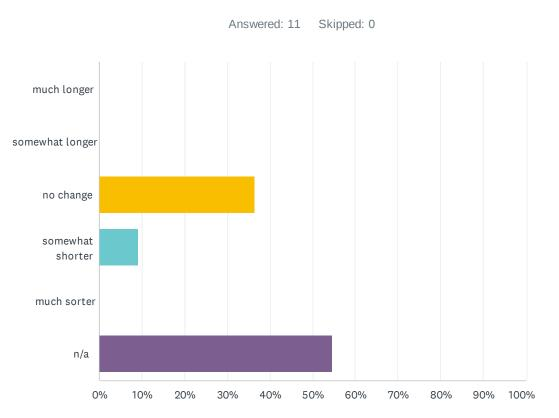
ANSWER CHOICES	RESPONSES
higher	18.18% 2
lower	0.00% 0
same	27.27% 3
n/a	54.55% 6
TOTAL	11

Q9 How does current sublease space availability compare to the past six months?



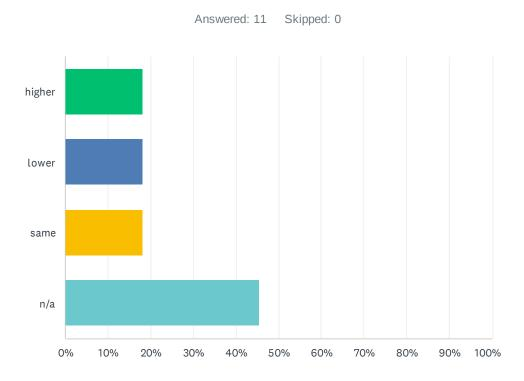
ANSWER CHOICES	RESPONSES
higher	45.45% 5
lower	0.00% 0
same	0.00% 0
n/a	54.55% 6
TOTAL	11

Q10 For leasing, describe lease term lengths as compared to the past six months?



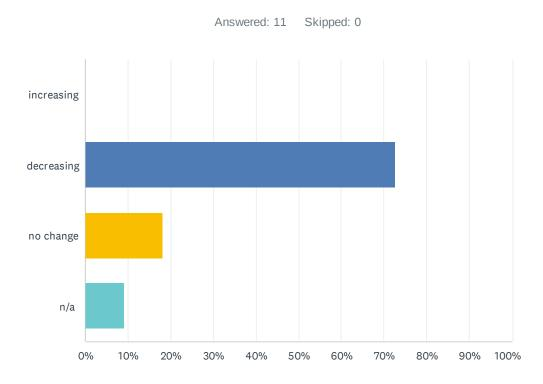
ANSWER CHOICES	RESPONSES	
much longer	0.00%	0
somewhat longer	0.00%	0
no change	36.36%	4
somewhat shorter	9.09%	1
much sorter	0.00%	0
n/a	54.55%	6
TOTAL		11

Q11 How do current vacancies compare to the past six months?



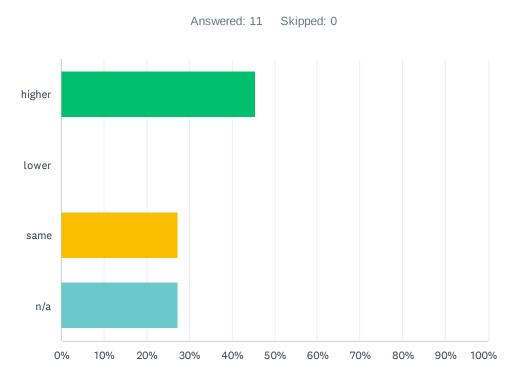
ANSWER CHOICES	RESPONSES
higher	18.18% 2
lower	18.18% 2
same	18.18% 2
n/a	45.45% 5
TOTAL	11

Q12 How is development activity compared to the past six months?



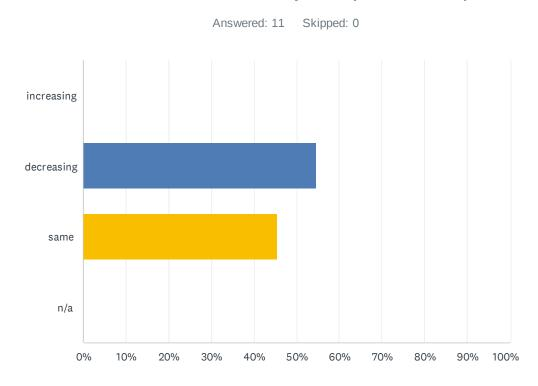
ANSWER CHOICES	RESPONSES
increasing	0.00% 0
decreasing	72.73% 8
no change	18.18% 2
n/a	9.09% 1
TOTAL	11

Q13 How do current site acquisition costs and cost of construction compare to the past six months?



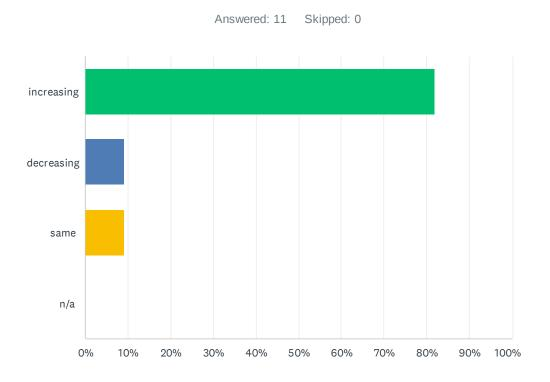
ANSWER CHOICES	RESPONSES
higher	45.45% 5
lower	0.00% 0
same	27.27% 3
n/a	27.27% 3
TOTAL	11

Q14 How does current investor activity compare to the past six months?



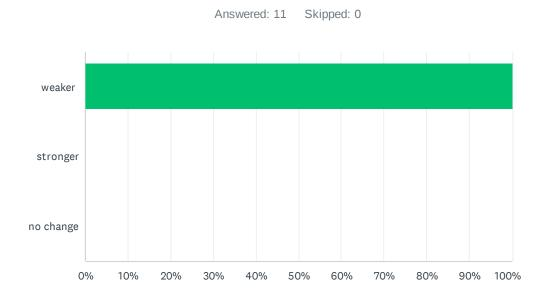
ANSWER CHOICES	RESPONSES
increasing	0.00% 0
decreasing	54.55% 6
same	45.45% 5
n/a	0.00% 0
TOTAL	11

Q15 How do current cap rates compare to cap rates the past six months?



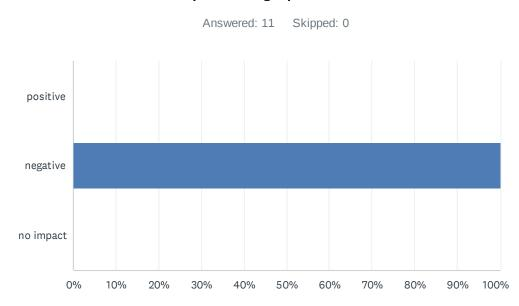
ANSWER CHOICES	RESPONSES	
increasing	81.82%	9
decreasing	9.09%	1
same	9.09%	1
n/a	0.00%	0
TOTAL	11	1

Q16 How do the economic conditions today compare to the past six months?



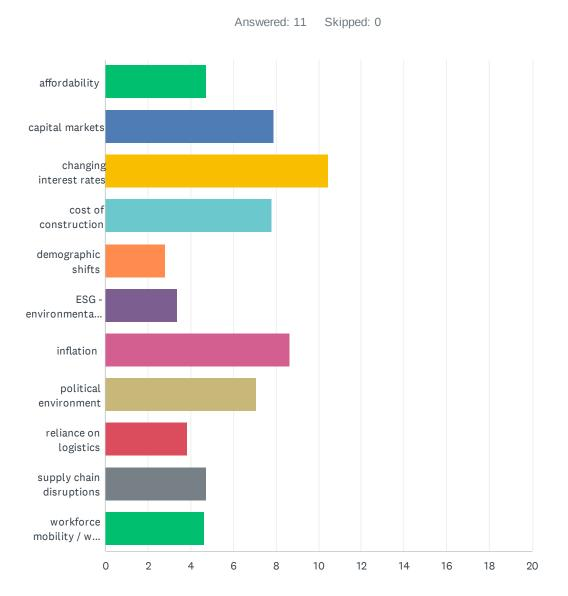
ANSWER CHOICES	RESPONSES	
weaker	100.00%	11
stronger	0.00%	0
no change	0.00%	0
TOTAL		11

Q17 What impact do you expect the economy to have on the market in the upcoming quarter?



ANSWER CHOICES	RESPONSES
positive	0.00% 0
negative	100.00% 11
no impact	0.00% 0
TOTAL	11

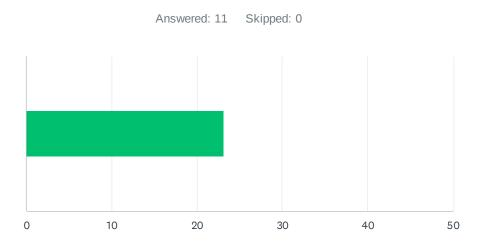
Q18 Rank the following issues in terms of impact on commercial real estate over the next six months. 1= most impactful, 11 = least impactful



Q4 2022 Commercial Real Estate Sentiment Survey

	1	2	3	4	5	6	7	8	9	10	11
affordability	0.00%	0.00%	0.00%	18.18%	9.09%	9.09%	9.09%	27.27%	9.09%	9.09%	9.09%
	0	0	0	2	1	1	1	3	1	1	1
capital	0.00%	18.18%	27.27%	18.18%	18.18%	0.00%	18.18%	0.00%	0.00%	0.00%	0.00%
markets	0	2	3	2	2	0	2	0	0	0	0
changing	72.73%	18.18%	0.00%	0.00%	9.09%	0.00%	0.00%	0.00%	0.00%	0.00%	0.00%
interest rates	8	2	0	0	1	0	0	0	0	0	0
cost of construction	9.09%	36.36%	9.09%	0.00%	9.09%	18.18%	0.00%	9.09%	9.09%	0.00%	0.00%
	1	4	1	0	1	2	0	1	1	0	0
demographic	0.00%	0.00%	0.00%	0.00%	0.00%	9.09%	0.00%	18.18%	27.27%	27.27%	18.18%
shifts	0	0	0	0	0	1	0	2	3	3	2
ESG - environmental, social and governance	0.00% 0	0.00% 0	9.09% 1	9.09% 1	9.09% 1	0.00% 0	0.00% 0	0.00% 0	9.09% 1	27.27% 3	36.36% 4
inflation	18.18%	9.09%	36.36%	9.09%	18.18%	0.00%	9.09%	0.00%	0.00%	0.00%	0.00%
	2	1	4	1	2	0	1	0	0	0	0
political	0.00%	18.18%	9.09%	27.27%	9.09%	9.09%	9.09%	9.09%	9.09%	0.00%	0.00%
environment	0	2	1	3	1	1	1	1	1	0	0
reliance on	0.00%	0.00%	0.00%	9.09%	9.09%	0.00%	18.18%	18.18%	9.09%	18.18%	18.18%
logistics	0	0	0	1	1	0	2	2	1	2	2
supply chain	0.00%	0.00%	0.00%	0.00%	9.09%	27.27%	27.27%	18.18%	0.00%	18.18%	0.00%
disruptions	0	0	0	0	1	3	3	2	0	2	0
workforce mobility / work from home / anywhere	0.00% 0	0.00% 0	9.09% 1	9.09% 1	0.00% 0	27.27% 3	9.09% 1	0.00% 0	27.27% 3	0.00% 0	18.18% 2

Q19 On a scale of 1 to 10, how optimistic are you about the commercial real estate market over the next 6 months? (1=very pessimistic / not optimistic, 10=very optimistic)



ANSWER CHOICES	AVERAGE NUMBER	TOTAL NUMBER	RESPONSES
	23	254	11
Total Respondents: 11			

Q20 Other Comments?

Answered: 1 Skipped: 10

Q21 Please share your name and email address to receive results two weeks prior to release (optional):

Answered: 7 Skipped: 4

ANSWER CHOICES	RESPONSES	
Name	100.00%	7
email address	100.00%	7